

APPLETON TOWER

HANDBOOK FOR RE-OPENING

GENERAL BUILDING INFORMATION

V1.6 last updated 06/09/20

Contents

1.	Intro	roduction	2
7	Timelii	ine for the re-opening of Appleton Tower:	2
2.	Арр	olicability and Responsibility	2
3.	Mar	ndatory training	2
4.	Gen	neral rules	3
5.	Trav	velling to the buildings	3
6.	Acce	essing the building	3
Wŀ	nen in	the building	6
6	6.2	Cleaning	7
6	6.3	Breakout spaces	7
6	6.4	Kitchens and food	7
6	6.5	Toilets and showers	8
6	6.6	Quiet/prayer room	8
<mark>7.</mark>	Shai	red office spaces	8
8.	First	st aid, Fire safety and security arrangements Error! Bookmark r	not defined.
ġ	9.1 Fir	rst Aid	8
9	9.2 Fir	re safety	9
9.	Equ	uality Issues, Mental Health & Wellbeing, and Raising Concerns	9
Coı	ntacts	s	10
Αp	pendix	x 1	11
		CA construction	4.4

Welcome back!

1. Introduction

This document outlines the School of Informatics Operating Procedures for the safe re-opening of the general circulation spaces within the Appleton Tower taking all practicable measures to minimise the risk of infection from Covid-19.

<u>Timeline for the re-opening of Appleton Tower:</u>

Monday 7th **September:** Staff may return to make preparations for Welcome week, where it is essential that they are on-site to do so

Monday 14th September: The building is accessible by all staff and students

For those staff who may require assistance to exit the building in case of a fire, a risk assessment will be required to determine whether the appropriate support is available at the times they wish to access. Please make contact with your area lead for more information. A list of area leads is available in the appendix.

2. Applicability and Responsibility

Prior to return to work in the buildings, all staff and students should read through this handbook and view the health and safety induction presentation that will provide full details about what has changed within the building and what each of us must do to ensure our health, safety, and well-being. These rules will be reviewed regularly and may need to be modified or added to at short notice.

This document applies to everyone using the building – there will be no exceptions.

Everyone

- Is responsible for reading and understanding the details contained within this document.
- Is responsible for ensuring that the control measurements detailed in this plan are adhered to and that any breaches of these control measures are notified to their area leads (see Appendix 1)
 - Is responsible for ensuring they clean their desks, equipment and all areas they touch throughout the day.
- Is responsible for ensuring they clean their desks, equipment and all areas they touch throughout the day.

3. Mandatory training

<u>Staff</u>

All staff should complete the 'Returning to the University Estate' training module via Cardinus before they can return to campus based working:

https://www.ed.ac.uk/health-safety/training/e-learning/cardinus/covid19-training

In addition, all staff returning should complete the 'Fire Awareness module':

https://www.ed.ac.uk/health-safety/training/e-learning/cardinus/users/fire-safety

Students

Students are advised to view relevant information provided to them regarding returning to campus at the following webpage:

Informatics staff ONLY:

Once you have completed the mandatory training above, read this handbook and viewed the re-induction presentation, please complete the health and safety checklist at the below link and follow the instructions on completion of the form to get your door access reinstated:

https://forms.office.com/Pages/ResponsePage.aspx?id=sAafLmkWiUWHiRCgaTTcYdnpP8ww0_BOs_FGQeSDt2dUN1NQWDRYWFIwSDE4NDIMM0pLR0FPOFhWVC4u

First Aiders:

First Aiders should note the advice provided by the UoE health and safety department for administering first aid during the pandemic:

https://www.ed.ac.uk/health-safety/safety-responsibilities/first-aiders

4. General rules

Overarching principle: The School must ensure the health and safety of all staff, students, and contractors. We have a legal responsibility to ensure that we implement all reasonable measures to reduce the risk of Covid-19 to those using parts of the building for which we are responsible.

- Anyone experiencing any symptoms of illness associated with COVID-19 (i.e. high temperature, new and
 persistent cough, loss of sense of smell or taste) must absent themselves from the University immediately,
 isolate themselves at home, seek medical advice, and inform their supervisor or line manager.
- Anyone who comes into contact with someone who has symptoms of Covid-19 must follow the guidance at: https://www.nhsinform.scot/illnesses-and-conditions/infections-and-poisoning/coronavirus-covid-19
- In line with current Scottish Government guidance at the time of writing, staff are **encouraged to continue** to work from home wherever possible.
- Physical distancing (social distancing) at 2 metres must be maintained throughout the building wherever feasible (see UK government advice <u>here</u>).
- Frequent hand washing should be carried out according to government advice using soap and water for a minimum of 20 seconds. Where this is not possible, hand sanitizer should be used.
- For any situation not covered in this guidance, a risk assessment must be completed.

5. Travelling to the buildings

Staff and students are encouraged to walk, run or cycle to work where this is possible. If using public transport, follow all Scottish Government guidelines.

For those who require to travel by private car, see the below website for information for parking arrangements:

https://www.ed.ac.uk/transport/parking

For those cycling to work, secure bike store location can be found here:

https://www.ed.ac.uk/transport/cycling/facilities/bike-parking/central-area-store

Information on the 'Just Eat' bicycle hire scheme can be found here:

https://www.ed.ac.uk/transport/news/just-eat-cycles-uni-pass

Shower availability – see section on showers and toilets below.

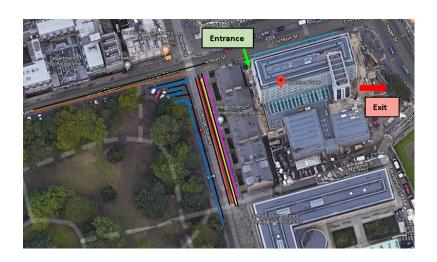
6. Accessing the building

Building opening times


The building is open at the following times:

Day of the week	Times	Who can access
Monday to Friday	08:30-20:30	All
Monday to Friday	06:30-08:30 and 20:30-22:00	Staff only (via swipe at East door
		off Chapel Street)

Entry and exit points and queuing system (during unrestricted hours)




Entry point – West door (off Crichton Street)



Exit point - East door (off Chapel Street)



Door for staff out of hours access



- Unrestricted access (no swipe card required) to the building is available by the West door (Crichton Street entrance) between 08:30 and exit available by the East door (Chapel Street) until 20:30 Monday to Friday for all building users. Thereafter these doors will be locked by security/servitor staff.
- Staff (only) may access the building Monday to Friday, 06:30-08:30 and 20:30--22:00 using the East entrance (Chapel Street) using their swipe cards. Exit during these hours remains via the East (Chapel Street) door.
- If staff are accessing the building out of unrestricted hours, once they have entered, they are expected to move through the building to the normal entry point at the west door, and thereafter follow all existing one-way systems in place.
- During unrestricted access hours (08:30-20:30), all staff **must** enter via the West entrance (Crichton Street) and exit via the East exit (Chapel Street)
- It's advisable that staff should avoid entering or exiting the building where possible during teaching changeover times <u>viewable here</u> (generally 10 to, or 10 past the hour) due to the anticipated large volume of students that will be entering and exiting the building during these times. If you must enter or exit during these times, then you **must** use the queueing system in operation.
- Reduced and impaired mobility: For those staff who may require assistance to exit the building in case of a
 fire, a risk assessment will be required to determine whether the appropriate support is available at the
 times they wish to access the building. Please contact your area lead for more advice.
 Mitigation: If the usual support is not available for the times that the individual will be in the building, other
 suit individuals will be trained to provide this support.

Queueing system

Due to the anticipated volume of people entering the building during core teaching hours, a queueing system will be necessary to ensure the safe entry and egress of all. The below shows the proposed queueing systems that will be in effect from the start of semester:



If you are arriving for a class you must join the appropriate queue and wait for direction by stewarding staff to indicate when you may enter the building. Staff must also join these queues during changeover times in core teaching hours

When in the building

6.1 Moving around the building

- Lifts are in operation and are safe to use, but can only be used by **1 person** at a time. Priority use is for those with disabilities and for transportation of heavy goods that cannot be carried up or down the stairs. Please be aware that some building users may have unseen disabilities. If you are queuing for a lift and someone asks to use it as priority ahead of you, please allow them to do so. Wherever possible, continue to use the stairs for access to above ground-floor levels.
- A one-way system around the buildings together with UP-only and DOWN-only directions for stairs will be in place to reduce the frequency of people passing in corridors and stairs.
- The direction of the one-way system will be indicated by signage and on the floors.
- The main UP staircase is via the West staircase which is the closest staircase to you once you have entered the building from the Crichton Street entrance.
- The down staircase is to the East of the building, which is the staircase closest to the exit door (East exit onto Chapel Street).
- Movement both ways will be allowed within some areas and this will be indicated by signage. In these corridors, please keep left at all times. Please be careful in these areas and only allow one person passage through these spaces at once waiting safely to one side until the area is clear.
- Movement around the buildings should be kept to a minimum wherever possible.

- All internal and external fire-doors must be kept closed. To open a door, please consider using a knee or elbow.
- In the event of an emergency the building must be evacuated by the quickest and safest route. In these instances the one-way system does not need to be followed and the quickest exit route should be used. Once outside, stay within your immediate working groups and maintain physical distancing. The return to the building after an evacuation will need to be managed differently in order to maintain social distancing.
- The University's position is to support all staff, students and visitors, in terms of good public hygiene, by
 strongly encouraging people to wear their own face coverings whilst within University buildings. You can
 view the University's current position on face coverings here and we encourage you to review this regularly
 to make sure you are complying with the latest guidance.

6.2 Cleaning

• The Estates Department will provide increased cleaning regimes throughout the working day for common touch points on doors, handrails and lifts throughout the common areas of the buildings however, it will be the responsibilities of each individual to ensure that their own areas and equipment are sufficiently cleaned as required. Cleaning by Estates is scheduled as indicated in the table below:

Cover	Staff	Duties		
6am to 9am 7		Standard cleaning service		
9am to 1pm	1	Toilets, kitchens and touchpoints		
1 pm to 2pm 1 2pm to 5pm 1		General teaching rooms		
		Toilets, kitchens and touch points		

- Individual areas must be assessed to establish the regime of any required cleaning by the area lead (see appendix for details) and should be included as part of the pre-opening risk assessment for specialist spaces.
- Specific cleaning of equipment will depend on the equipment type.
- Where self-cleaning is required, products will be provided by your area leads
- Occupants of shared offices are strongly encouraged to clean and disinfect their desk surfaces, mouse and keyboards before and after each use.
- Consideration of the use of the equipment must be taken into account and in some instances workers should
 only undertake sanitation/decontamination in strict accordance with manufacturer's
 recommendations. Care needs to be taken to ensure that cleaning and disinfection agents are not used in
 any way that conflicts with manufacturer's guidance.
- When carrying out decontamination, use disposable paper roll to clean all hard surfaces, chairs and IT equipment for example.
- Any cloths/paper roll must then be disposed of into waste bags.
- Be sure to avoid creating splashes when cleaning.

Regular hand washing is key to reducing the risks of Covid-19, please ensure that hands are washed after decontamination of any area.

6.3 Breakout spaces

• Area leads will advise you of available breakout spaces within individual spaces

6.4 Kitchens and food

- The kitchens are available for use but you must follow social distancing protocols. Dishwashers are out of use. Please bring in your own utensils and crockery for your sole use. Shared utensils and crockery have been removed. Please wash your hands for 20 seconds with soap and water before touching any equipment. Wipe down the surfaces when you have finished with the cleaning products provided.
- Food outlets for purchasing items are likely to be reduced in the local vicinity so please consider bringing your own food and drink with you.

• Please note that the Café in Appleton Tower will be closed in Semester 1.

6.5 Toilets and showers

- All of the AT toilets are open and all users have permission to travel against the one way system to access them
- Some toilets on the upper floors will operate using a chain system this reduces the capacity to one person at a time. When you enter the toilet, please put the chain across the entry door behind and when you leave please remove it to indicate that the toilet is now free.
 - Reduced capacities may result in the formation of queues, so please do not linger longer than necessary in the toilets.
- As a consequence of the one-way system, longer walking routes to and from toilets will be required.
- Showering facilities are available for those using active travel on levels 6 and 8 in the East stairway (Chapel street). Please use the lift to access where possible. Ensure you have cleaned the space after use. Queues at specific times during the day (mornings) are to be expected, please don't spend more time than required in the shower.
- A disabled toilet with a hoist is available in the basement, a further disabled toilet is available on the ground, level 4 and level 9.

6.6 Quiet/prayer room

Whilst the chaplaincy is closed, room B.Z03 in the basement of Appleton Tower is available as a prayer room/quiet space for those that require it. Only one person should use this space at a time.

6.7 Printers

Please avoid using the printers where possible as they represent a touch point risk and are not being regularly monitored for wear and tear. Please avoid queuing at print spaces wherever possible.

7. Shared office spaces

Your area lead should have discussed office use protocols with you for the specific spaces that you will occupy in the building. If this is not the case, please contact them for more advice (see Appendix 1 for contact details)

8. First aid, Fire safety and security arrangements

8.1 First Aid

- There will not be a regular first aid presence on site and University Security will be the constant form of first aid support.
- First aid kits are located in each kitchen area
- There is no AED device in Appleton Tower. The closest device is located in the Informatics Forum, across the street where the building reception is staffed between 9 and 5. Access out with these times is via the pend entrance using swipe cards.
- For minor injuries call University security if assistance is needed on 2222 from any University phone. From a non-University phone, call 0131 650 2257.
- If the accident is more serious and an ambulance is needed phone 999, or 9999 from a University phone, *then* inform Security by phoning 2222 from an internal University phone or 0131 650 2257 from a non-University phone line.
- All accidents, incidents and instances of known or suspected occupational ill health, must be reported to
 your Line Manager/the School Safety Adviser as soon as possible and further reported to the University
 Health and Safety department via their web form at: https://www.accidents.is.ed.ac.uk/.

 The Health and Safety Department are running non-compulsory short informal first aid training sessions aimed at staff from buildings which are currently being re-occupied. The sessions are via TEAMS and are bookable via MyEd.

No accident should be considered too trivial to report.

8.2 Fire safety

All staff returning to the building MUST complete the Fire awareness module:

https://www.ed.ac.uk/health-safety/training/e-learning/cardinus/users/fire-safety

- There will not be a regular presence of fire stewards in the building, and you will be asked to take collective
 responsibility for fire safety procedures and follow the fire evacuation guidance as detailed below. Please
 ensure any colleagues working in the same space as you also leave the building promptly in the event of a
 fire alarm.
- If you require assistance to leave the building, then a risk assessment is required before you return to campus determine whether the appropriate support will be available. Please contact your area lead (see appendix for details) if this applies to you. All efforts will be made to ensure you have the appropriate support in place.
- The emergency evacuation alarm will be tested weekly on Wednesdays at 11:00am
- If you hear the emergency evacuation alarm at any other time, it is a **REAL ALARM** and not a test. Please do the following:
- Leave the building via the nearest available fire exit
- Disregard any COVID-19 one way systems in place
- Don't use the lift
- Assemble at the relevant fire assembly point outside the building Windmill lane

Do not return to the building until you are told it is safe to do so by Security, the Fire Brigade, or the Fire Assembly Coordinator

8.3 Security

- You must carry your UoE staff/student card at all times when in the building
- All fire doors are in normal operation and **should not be used as exits** from the building unless in the case of an emergency
- If you have a security concern whilst in the building call the UoE security team on 2222 from any UoE internal phone
- Do not allow anyone to 'tailgate' you when you are entering or leaving the building during out of hours. All staff should feel empowered to challenge anyone unknown to them that is either attempting to access the building or who is already in it that is not carrying a University staff/student card. If you do not feel comfortable doing this, please notify security with a description of the person and the last known location as soon as you are able and they will assist.

9. Equality Issues, Mental Health & Wellbeing, and Raising Concerns

- An Equality Impact Assessment has been undertaken to evaluate how these changed ways of working will
 impact on different groups for the general building circulation spaces by the School of Informatics and for
 other spaces within the building by area leads (see appendix 1). If you believe a personal risk assessment is
 appropriate for your circumstances, please contact your area lead (see appendix for details).
- We will be monitoring the impacts of the new ways of working on different groups.
- We understand that this is a challenging time for everyone so it is important that you reach out for support if you need it

- Please raise any Covid-19 concerns by emailing your area lead. Everyone needs to play a part in making this work as best we can.
- Please challenge behaviour that is not in keeping with our new measures, but be kind! We will all forget something in this "new normal".
- Please remember that someone may have a valid reason for travelling against one-way systems or using lifts, for example if they have disability. Remember that not all disabilities are always visible.
- Any non-compliance will be identified and challenged. Repeated breaches may be treated as disciplinary matters with sanctions that may include exclusion from the buildings.

Contacts

If you need any help with access to the buildings please contact the area lead in the first instance (see Appendix 1)

Security: UoE phone 2222, external line: 0131 650 2257

EQIA concerns: Please contact your area lead in the first instance (see appendix 1)

Appendix 1

List of Area leads

Area	Name	Email address
Informatics Student Support	Gillian Bell	Gillian.Bell@ed.ac.uk
Mathsbase	Chris Jowett	Chris.Jowett@ed.ac.uk
Commercial Tenants	Iwona Barkby	Iwona.Barkby@ei.ed.ac.uk
Informatics Computing support	Gordon Reid	Gordon.Reid@ed.ac.uk
PPLS	Megan Cruikshank	PPLS.Facilities@ed.ac.uk
Central timetabling	Robert Garnett	robert.garnett@ed.ac.uk
Café	Tracey Gardner	Tracey.Gardner@ed.ac.uk
Student enterprise hub	Lorna Baird	Lorna.Baird@ei.ed.ac.uk
Informatics Facilities	David Hamilton	Facilities@inf.ed.ac.uk